SHARP GP2D150A

GP2D150A

■ Features

- Less influence on the color and reflectivity of reflective objects, due to optical triangle mesuring method
- 2. Distance judgement type

 Judgement distance:15cm (Detection range:3 to 30cm)
- 3. External control circuit is unnecessary

 Output can be directly connected to microcomputers
- 4. Low cost

■ Applications

 Detection of objects such as home appliances and OA equipment, detection of human body

■ Absolute Maximum Ratings

(Ta=25°C)

Parameter	Symbol	Rating	Unit
Supply voltage	Vcc	-0.3 to +7	V
*1 Output terminal voltage	Vo	-0.3 to Vcc +0.3	V
Operating temperature	Topr	-10 to +60	°C
Storage temperature	Tstg	-40 to +70	°C

^{*1} Open collector output

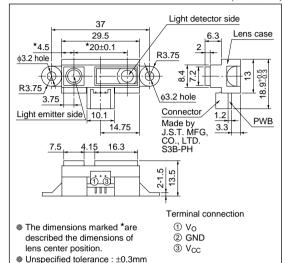
■ Recommended Operating Conditions

Parameter	Symbol	Rating	Unit
Operating Supply voltage	Vcc	4.5 to 5.5	V

General Purpose Distance Measuring Sensor

■ Outline Dimensions

(Unit: mm)



■ Electro-optical Characteristics

(Ta=25°C, Vcc=5V)

Parameter	Symbol	Conditions	MIN.	TYP.	MAX.	Unit
Distance measuring range	ΔL	*2 *4	3	-	30	cm
Output terminal voltage	Voh	*2 Output voltage at high level	Vcc -0.3	_	_	V
	Vol	*2 Output voltage at low level	_	_	0.6	V
Distance characteristics of output	Vo	*2 *3 *5	12.5	15	17.5	cm
Average dissipation current	Icc	-	_	33	50	mA

Note) L:Distance to reflective object

- *2 Using reflective object: White paper (Made by Kodak Co. Ltd. gray cards R-27 · white face, reflective ratio; 90%)
- *3 We ship the device after the following adjustment:Output switching distance L=15cm±2.5cm must be measured by the sensor
- *4 Distance measuring range of the optical sensor system
- *5 Output switching has a hysteresis width. The distance specified by Vo should be the one with which the output L switches to the output H

Fig.1 Internal Block Diagram

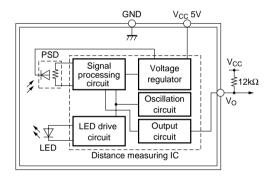


Fig.2 Timing Chart

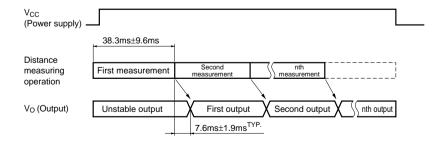
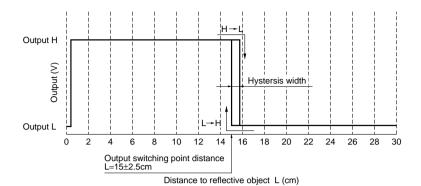


Fig.3 Distance Characteristics



NOTICE

- •The circuit application examples in this publication are provided to explain representative applications of SHARP devices and are not intended to guarantee any circuit design or license any intellectual property rights. SHARP takes no responsibility for any problems related to any intellectual property right of a third party resulting from the use of SHARP's devices.
- •Contact SHARP in order to obtain the latest device specification sheets before using any SHARP device. SHARP reserves the right to make changes in the specifications, characteristics, data, materials, structure, and other contents described herein at any time without notice in order to improve design or reliability. Manufacturing locations are also subject to change without notice.
- Observe the following points when using any devices in this publication. SHARP takes no responsibility for damage caused by improper use of the devices which does not meet the conditions and absolute maximum ratings to be used specified in the relevant specification sheet nor meet the following conditions:
 - (i) The devices in this publication are designed for use in general electronic equipment designs such as:
 - Personal computers
 - Office automation equipment
 - Telecommunication equipment [terminal]
 - Test and measurement equipment
 - Industrial control
 - Audio visual equipment
 - Consumer electronics
 - (ii) Measures such as fail-safe function and redundant design should be taken to ensure reliability and safety when SHARP devices are used for or in connection with equipment that requires higher reliability such as:
 - Transportation control and safety equipment (i.e., aircraft, trains, automobiles, etc.)
 - Traffic signals
 - Gas leakage sensor breakers
 - Alarm equipment
 - Various safety devices, etc.
 - (iii) SHARP devices shall not be used for or in connection with equipment that requires an extremely high level of reliability and safety such as:
 - Space applications
 - Telecommunication equipment [trunk lines]
 - Nuclear power control equipment
 - Medical and other life support equipment (e.g., scuba).
- •Contact a SHARP representative in advance when intending to use SHARP devices for any "specific" applications other than those recommended by SHARP or when it is unclear which category mentioned above controls the intended use.
- •If the SHARP devices listed in this publication fall within the scope of strategic products described in the Foreign Exchange and Foreign Trade Control Law of Japan, it is necessary to obtain approval to export such SHARP devices.
- •This publication is the proprietary product of SHARP and is copyrighted, with all rights reserved. Under the copyright laws, no part of this publication may be reproduced or transmitted in any form or by any means, electronic or mechanical, for any purpose, in whole or in part, without the express written permission of SHARP. Express written permission is also required before any use of this publication may be made by a third party.
- Contact and consult with a SHARP representative if there are any questions about the contents of this
 publication.